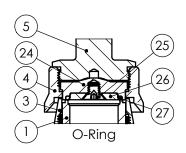
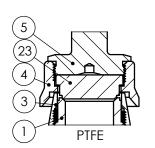
Aquatrol Inc. is the owner of this print and design thereon

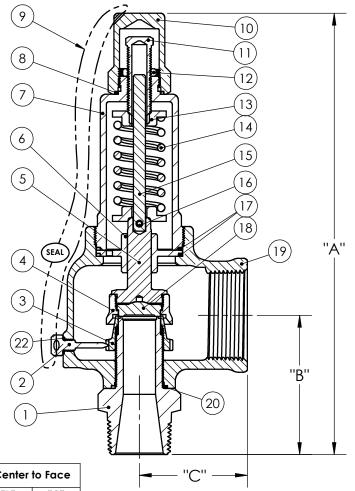
Revised: 1/7/2022

mis primaria design mercon							
ITem	Description	Material					
1	Nozzle	SA479-316 SS					
2	Ring Lock Screw	B16 Brass					
3	Lower Ring	SA351-CF8M SS					
4	Disc Holder	B16 Brass					
5	Disc Holder Shaft	B16 Brass					
6	Disc Guide	B16 Brass					
7	Bonnet	B16 Brass					
8	Hood Seal	PTFE					
9	Seal Wire	Steel / Lead					
10	Hood	B16 Brass					
11	Pressure Screw	B16 Brass					
12	Lock Nut	B16 Brass					
13	Spring Plate	B16 Brass					
14	Spring	302/17-7 SS					
15	Spring Post	B16 Brass					
16	Spring Pin	18-8 SS					
17	Disc Guide Seals (2)	PTFE					
18	Disc	SA479-316 SS					
19	Body	B584 C84400					
20	Nozzle Seal	PTFE					
21	Nameplate	Stainless					
22	Lock Screw Seal	PTFE					
Series 741 Seating Options							
ITEM	Description	Material					
23	Disk	PTFE					
24	O-Ring Disk	SA479-316 SS					
25	Screw	18-8 SS					
26	Disk Insert	SA479-316 SS					
27	O-Ring	Various					

## Safety Relief Valve for Air / Gas / Steam / Liquid Certifications: ASME - NB Section VIII, PED/CE, CRN







<sup>1</sup> 1/2" E Orifice is ASME/CE Air/Gas and Steam Only

Orifice	Max Set	Connections MNPT x FNPT		Closed Cap "A"	Lift Lever	Center to Face		Orifice	Max Set	Connections		Closed Cap	Lift Lever	Center to Face	
	Pressure					"B"	"C"	]	Pressure	MNPT x FNPT		"A"	"A"	"B"	"C"
D	1500	1/2"	3/4"	7-3/8"	8-1/8"	2-3/8"	1-5/8"	F	750	1-1/4"	1-1/2"	9-1/4"	9-5/8"	2-7/8"	2-1/4"
D	1500	1/2"	1"	7-3/8"	8-1/8"	2-3/8"	1-5/8"	F	750	1-1/2"	1-1/2"	9-1/4"	9-5/8"	2-7/8"	2-1/4"
D	1500	3/4"	3/4"	7-3/8"	8-1/8"	2-3/8"	1-5/8"	G	700	1-1/4"	2"	10-1/4"	10-5/8"	3-3/8"	2-5/8"
D	1500	3/4"	1"	7-3/8"	8-1/8"	2-3/8"	1-5/8"	G	700	1-1/2"	2"	10-1/4"	10-5/8"	3-3/8"	2-5/8"
D	1500	1"	1"	7-3/8"	8-1/8"	2-3/8"	1-5/8"	G	700	2"	2"	10-1/4"	10-5/8"	3-3/8"	2-5/8"
E١	1500	1/2"	1"	8-1/8"	9"	2-5/8"	2"	Н	600	1-1/2"	2"	11-3/4"	12-1/4"	3-1/2"	2-7/8"
E١	1500	1/2"	1"	8-1/8"	9"	2-5/8"	2"	Н	600	2"	2"	11-3/4"	12-1/4"	3-1/2"	2-7/8"
Е	1500	3/4"	1"	8-1/8"	9"	2-5/8"	2"	Н	600	1-1/2"	2-1/2"	11-3/4"	12-1/4"	3-1/2"	2-7/8"
Е	1500	3/4"	1-1/4"	8-1/8"	9"	2-5/8"	2"	Н	600	2"	2-1/2"	11-3/4"	12-1/4"	3-1/2"	2-7/8"
Е	1500	1"	1"	8-1/8"	9"	2-5/8"	2"	Н	600	2-1/2"	2-1/2"	12"	12-1/2"	3-3/4"	2-7/8"
E	1500	1"	1-1/4"	8-1/8"	9"	2-5/8"	2"	J	600	2"	3"	14-1/4"	14-1/2"	4"	3-1/4"
E	1500	1-1/4"	1-1/4"	8-1/8"	9"	2-5/8"	2"	J	600	2-1/2"	3"	14-1/4"	14-1/2"	4"	3-1/4"
F	750	1"	1-1/2"	9-1/4"	9-5/8"	2-7/8"	2-1/4"	J	600	3"	3"	14-1/4"	14-1/2"	4"	3-1/4"

Inlet Sizes from 1/2" to 3"

Max Temp: 425°F

Max Pressure: 1500 P.S.I. (300 P.S.I Steam)

Back Pressure: 10% of set, max 50 P.S.I.

(whichever is less)

AGUATO I LA VALVE COMPANY, INC. IC.						
PART NAME	Series 741					
Date:	7/18/2013	Part Number				
Drawn by:		741-01-12				
Approved b	ру:					