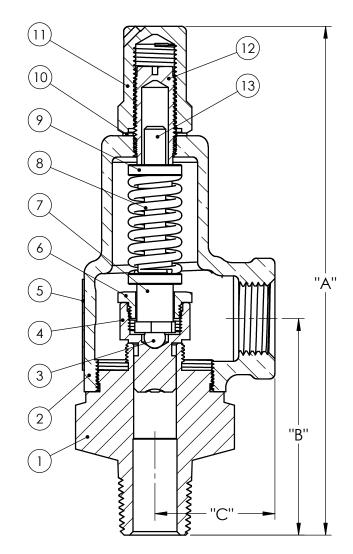
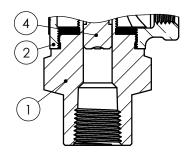
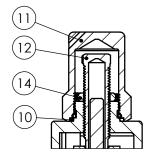
Aquatrol Inc. is the owner of this print and design thereon





Female Connections
"A" Dimensions same as Male



Hood Configuration for 1" and up

	Description	A A a alad / A A a A a ai a d			
Item		Model / Material			
	Возеприот	Brass	Stainless		
1	Body	B16/B283-C37700	SA479-316 SS		
2	Bonnet	B584-C84400	B584-C84400		
3	Ball	440 SS	440 SS		
4	Disc	B62-C83600	SA479-316 SS		
5	Nameplate	Stainless	Stainless		
6	Disc Nut	B16 Brass	B16 Brass		
7	Spring Support	Spring Support B16 Brass I			
8	Spring	Stainless	Stainless		
9	Spring Plate	B16 Brass	B16 Brass		
10	Hood Seal	Nylon/PTFE	Nylon/PTFE		
11	Hood	B16 Brass	B16 Brass		
12	Pressure Screw	B16 Brass	B16 Brass		
13	Spring Post	B16 Brass	B16 Brass		
14	Locknut	B16 Brass	B16 Brass		

Size I.D.	Max. P.S.I.	Connections		Closed Cap		
		Inlet	Outlet	"A"	"B"	"C"
A1	600	1/2"	1/2"	6"	2-1/2"	1-3/8"
A2	600	1/2"	3/4"	6"	2-1/2"	1-3/8"
В1	600	3/4"	3/4"	6-1/4"	2-5/8"	1-1/2"
B2	600	3/4"	1"	6-1/4"	2-5/8"	1-1/2"
C1	600	1"	1"	7-3/8"	2-7/8"	1-3/4"
C2	600	1"	1-1/4"	7-3/8"	2-7/8"	1-3/4"
D1	400	1-1/4"	1-1/4"	8-1/4"	3-3/8"	2"
D2	400	1-1/4"	1-1/2"	8-1/4"	3-3/8"	2"
E1	400	1-1/2"	1-1/2"	9-1/2"	3-1/2"	2-1/8"
E2	400	1-1/2"	2"	9-1/2"	3-1/2"	2-1/8"
F1	400	2"	2"	11"	3-7/8"	2-5/8"
F2	400	2"	2-1/2"	11"	3-7/8"	2-5/8"
Gl	300	2-1/2"	2-1/2"	13"	5-1/4"	3-5/8"
G2	300	2-1/2"	3"	13"	5-1/4"	3-5/8"
H1	300	3"	3"	13-1/4"	5-5/8"	3-5/8"

Series 69 Liquid Relief Valve Adjustable - Non-Code

Inlet Sizes from 1/2" to 3" Temp from -60°F - 406°F Max. 600 P.S.I. Notes:

1) 2-1/2" - 3" bodies are cast B62-C83600

2)Stainless Option:

1/2" thru 2" are solid stainless bodies.2-1/2" and 3" have a stainless insert.

3) Hood also locks the pressure screw on 1/2" and 3/4" valves.

4) Springs on 2-1/2" and 3" are Zinc plated Oil tempered wire.

AGUATO LA AGUATORIA LA AGUATORIA LA AGUATO LA

PART NAME Date:

Series 69

Date: 3/14/2016
Drawn by:
Approved by:

Part Number 3-6900

Revised: 10/09/2020